# Analysis of Avalanche Effect in Asymmetric Cryptosystem Using NTRU & RSA

D.Ganga Raju<sup>1</sup>, Kalla Kiran<sup>2</sup>

M.Tech student, Dept. Of Computer Science and Engineering, Rama Chandra College of Engineering, Eluru, India<sup>1</sup> Assistant professor, Dept. Of information Technology, Rama Chandra College of Engineering, Eluru, India<sup>2</sup>

**Abstract**: Cryptography has come up as a solution which plays a vital role in information security system against malicious attacks. This security mechanism uses some algorithms to scramble data into unreadable text which can be only being decoded or decrypted by party those possesses the associated key. In this providing of security by two asymmetric encryption techniques Rivest -Shamir-Adelman (RSA) and Nth Degree Truncated Polynomial Ring Units (NTRU) .Analyzing Avalanche effect in both the encryption techniques , it check which algorithm is more secured. Avalanche Effect means a change in one bit of the plaintext or one bit of the key should produce a change in many bits of the cipher texts.And observe performance analysis and variations of avalanche effect in both RSA and NTRU algorithms.

# Keywords: Rivest-Shamir-Adelman (RSA), Nth degree Truncated polynomial Ring Units (NTRU), Encryption, Decryption, Cipher text, Secret key, Avalanche Effect.

# I. INTRODUCTION

The development in technology and networking has posed serious threats to obtain secured data communication. Cryptography is technology to converts the plain text into cipher text, it provides the security of the secrete message but cryptanalysis breaking the cipher text. Several methods have been proposed which include public key- private key algorithms such as RSA and NTRU (Nth degree truncated ring unit). For the past two decades Cryptographic techniques have become essential part of any secure digital communication. All the cryptosystems can be classified in two types Private key systems and Public key systems. Avalanche Effect is calculated on public key crypto system include RSA and NTRU.

# A. Cryptography

Public key cryptosystems is generating two keys, public key and private key. Public key is used for encryption and private key is used for decryption. RSA and NTRU are examples of the public key crypto system is based on polynomial function.

# 1) Plain text

This is original or secret information is ready to transmit in communication channel but there is no secured for the data.

# 2) Encryption

Input of the process is public key and plain text. Output of the process is cipher text.

### 3) Decryption

It is process of converting cipher text into plain text with help of private key.

# B. Avalanche

It is the techniques to check level of the security in any cryptographic method. It is that a small changes in either the plain text or the public key, should produce a significantly change in the cipher text.

### C. Statistical analysis

Information is varying from one technique to other technique in cryptography. In this we apply NTRU and RSA algorithms with one bit change in plain text and public key, to identify the best technique with help of some statistical methods.

# II. MATHEMATICAL GROUNDWORK

# A. RSA

RSA involves a public key and a private key. The public key can be known to everyone and is used for encrypting messages. Messages encrypted with the public key can only be decrypted in a reasonable amount of time using the private key.

# IJDCST @October Issue- V-1, I-6, SW-10 ISSN-2320-7884 (Online) ISSN-2321-0257 (Print)

The keys for the RSA algorithm are generated the following way: Choose two distinct prime numbers p and q. For security purposes, the integer's p and q should be chosen at random, and should be of similar bit-length. Compute n = pq. n is used as the modulus for both the public and private keys. Its length, usually expressed in bits, is the key length. Compute  $\varphi(n) = \varphi(p)\varphi(q) = (p - q)\varphi(q)$ 1)(q-1) Choose an integer e such that 1 < e < 1 $\varphi(n)$  and gcd $(e, \varphi(n)) = 1$ ; i.e., *e* and  $\varphi(n)$  are coprime. e is released as the public key exponent. as  $d^{-1} = e \pmod{\varphi(n)}$ , i.e., d is Determine d the multiplicative inverse of e (modulo  $\varphi$  (n)). This is more clearly stated as solve for d given  $de = 1 \pmod{\varphi(n)}$ . d is kept as the private key exponent. By construction,  $d \cdot e = 1$ (mod  $\varphi$  (*n*)). The public key consists of the modulus *n* and the public (or encryption) exponent e. The private key consists of the modulus *n* and the private (or decryption) exponent d, which must be kept secret. p, q, and  $\varphi(n)$  must also be kept secret because they can be used to calculate d. Sender transmits her public key (n, e) to receiver and keeps the private key secret. Receiver then wishes to send message M to sender. He first turns M into an integer m, such that  $0 \le m < n$  by using an agreed-upon reversible protocol known as a padding scheme. He then computes the cipher text c corresponding to

 $C=m^e \mod n \tag{1}$ 

Sender can recover m from c by using her private key exponent d via computing

$$m=c^d \mod n$$
 (2)

Given m, she can recover the original message M by reversing the padding scheme.

In RSA algorithm after generation of the public key pair, N value is convert into binary format then change one bit value 0 to 1 or 1 to 0, convert binary to decimal, generate relative public key pair.

#### B. NTRU

The first version of the system, which was called NTRU [5], was developed in 1996 by mathematicians J. Hoffstein, J. Pipher, and Silverman. That same year, the developers of NTRU joined with D. Lieman and founded the NTRU cryptosystem. The following are part of the parameters for an implementation of NTRU [5].

N is the degree of the polynomial, p as positive integer which the coefficient of a certain product of the polynomial will reduce during the encryption and decryption process. q as a positive integer specify the coefficient of s certain product of the polynomial will be reduced during the encryption and decryption process and also used construction of the public key.

#### 1) Key generation

f and g are two polynomial whose degree is n-1. Next compute the inverse of the f modulo q and inverse of f modulo p. thus sender computes the polynomial  $f_p$  and  $f_q$ . With the property is satisfy that f\*  $f_p = 1 \pmod{p}$  and  $f^*_q f_q = 1 \pmod{q}$ .  $f_p$  is the part of the private key and  $f_q$  is the part of the public key.  $f_p$  and  $f_q$ . If the given polynomial inverse is not possible then sender will select another polynomial and construct  $f_p$  and  $f_q$ . Now sender computes the product

$$h = p^* f_q^* g \pmod{q}. \tag{3}$$

h is the public key.  $f_p$  and f are private key polynomials. Therefore f and  $f_q$  pair is the public key, f and  $f_p$  pair is the private key polynomial.

After normal key generation change any one coefficient value 0 to 1 0r -1,1 to 0 or -1, 0 to 1 0r -1, because p value is 3 the original coefficients lies between the  $\{-1,0,1\}$  of the source polynomial f. generate the relative public key pair.

#### 2) Encryption

First puts the message in the form of a polynomial m whose coefficient is range between -p/2 and p/2. Select any small random polynomial r. this is binding values which is used to secure the message. User encrypt the data with help of public key then user get the cipher text

$$e = r^*h + m \pmod{q} \tag{4}$$

#### **III. PROPOSED WORK**

User can calculate avalanche effect using the given formula. The result shows the how much percentage of the data changed.

Avalanche Effect = 
$$\frac{Number of flipped bits in cipher text}{Number of bits in cipher text} *100$$
(5)

The more change in avalanche effect the more secure the system.

- Plain text, public key.
- One bit change in plain text, Public key.
- One bit change in plain text, one bit change in public key.
- Plain text, One bit change in public key.

### A. Original Plain text and Original public key

This is normal encryption process. In this process use the original key value and original message.

# B.Original Plain text and one bit changein public key

In this process first generate the public key. Change one bit in the public key then new key is generated, do encryption process. Compare normal encrypted file one bit change key file calculate the avalanche effect using the formula (5).

# *C.* One bit change in plain text and one bit change in public key

In this process first generate the public key. Change one bit in the public key then new key is generated and change one bit in the plain text, do encryption process. Compare with normal encrypted file. Calculate the avalanche effect using the formula (5).

#### D. One bit change Plain text and key

- In this process first generate the public key. Change one bit in the plain text, do encryption process. Compare with the normal encrypted file and calculate the avalanche effect using the formula (5).
- The above process is applied and calculates the avalanche effect value using the equation (5) Result analysis of the above process using NTRU and RSA public key cryptosystems.

#### IV. PROPOSED SYSTEM ARCHITECTURE

- This evaluation method will compare Avalanche effect of Encrypting plaintext with different cryptographic algorithms. If user can select message and public key then change one bit in message and public key.
- Message, public key. One bit change message, public key.
- One bit change message, one bit change public key.

Message, one bit change public key.

In the above combinations, apply the cryptography algorithm for encryption.

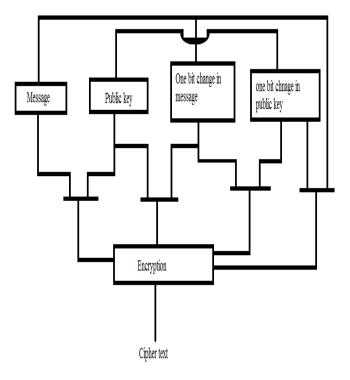


Fig. 1 Encryption process

# V. EXPERIMENTAL RESULT

We first find the private/public key pair and change one bit of it so that a new private/public key pair can be formed by both NTRU and RSA.

The parameters for NTRU key generation are:

Note: We have shown one bit of change indicated by bold letters.

#### A. NTRU key generation

$$\begin{split} f &= -1 + X + X^{2} - X^{4} + X^{6} + X^{9} - X^{10} \\ f_{p} &= 1 + 2^{A}X + 2X^{A}3 + 2X^{A}4 + X^{5}5 + 2X^{7}7 + X^{8}8 + \\ 2X^{9} \\ f_{q} &= 5 + 9X + 6X^{2} + 16X^{A}3 + 4X^{4} + 15X^{5}5 + \\ 16X^{6}6 + 22X^{7}7 + 20X^{8}8 + 18X^{9}9 + 30X^{10} \end{split}$$

B. One bit change in NTRU key generation

$$\begin{split} f = -1 \textbf{-} X + X^{2} \textbf{-} X^{4} + X^{6} + X^{9} \textbf{-} X^{10}; \\ f_{p} = & 2+2 \ X + X^{5} + X^{6} + 2 \ X^{7} + 2 \ X^{8} + 2 \ X^{9} + 2 \ X^{10}; \end{split}$$

f<sub>q</sub>= 15+31 X+10 X^2+14 X^3+16 X^4+3 X^5+16 X^6+14 X^7+12 X^8+22 X^9+6 X^10

TABLE I

ORIGINAL AND ONE BIT CHANGE PUBLIC AND PRIVATE KEYS WITH

g = -

1X^+0X^1+1X^2+1X^3+0X^4+1X^5+0X^6+0X^7-1X^8+ 0X^9-1X^10 (d \* e) %  $\varphi$  (*n*) = 1. One solution is d = 687. [(1669 \* 29) % 1936 = 1] 48401%1936 ((1936\*25) +1)%1936=1; Avalanche key values is Public Key :( n, e) = (2047, 29). Private Key :( n, d) = (2047, 1669). Original and avalanche key values are: P=23, q=89, n=2047,  $\varphi$  (*n*) =1936.

## TABLE III

NTRU	<b>f</b> , <b>f</b> <sub>q</sub>	h o	RIGINAL AND O	NE BIT CHANGE PUBLI	C AND PRIVATE	
	$f = f = -1 + X + X^{2} - X^{4} + X^{6} + X^{9} - X^{10}$	8+25X^1+22X <sup>^</sup> +20X^3+12X^4	2	KEYS WITH		
	$f_{q} = 5 + 9X + 6X^{2} + 6X^{2}$	24X^5+15X^6+ 9X^7+12X^8+1	<b>Ŗ</b> SA	Public key pair	Private key pair	
Origin al Key	${}^{4}16X^{3} + 4X^{4} + 15X^{5} + 16X^{6} + 22X^{7} + 20X^{8} + 18X^{9} + 30X^{10}$	X^+16X^10	Original Key	(2047,31)	(2047,687)	
ai ixey			One bit change Key	(2047,29)	(2047,1669)	
		Fi	rst convert th	e message into ASC	CII values and	
One bit chang e Key	$ \begin{split} f &= -1 \cdot X + X^2 - X^4 + \\ X^6 + X^9 - X^{10} \\ f_q &= 15 + 31 X + 10 X^2 + 14 \\ X^3 + 16 X^4 + 3 X^5 + 16 \\ X^6 + 14 X^7 + 12 X^8 + 22 \\ \end{array} $	$\begin{array}{c} 2+19X^{1}+18X^{2}_{AC} \text{ convert the message into Aberli values at } \\ +2X^{3}+10X^{4}t^{2}_{BC} \text{ bit. (i.e., select any one character then convert } \\ 4X^{5}+27X^{6}t^{2}_{AC} \text{ and } \\ X^{7}+16X^{8}+27an \text{ bit. (i.e., select any one character then convert } \\ X^{9}+26X^{10} \text{ and } \\ \text{encrypt the message with public key.} \end{array}$				
	X^9+6 X^10	P	lain text indica	tes PT, public indica	ate PK, one bit	

Plain text indicates PT, public indicate PK, one bit change public key is OCPK and one bit change in plain text is OPT.

# C. RSA key generation

Select any two random numbers p, q. p = 23, q = 89, n = p \* q=2047,  $\varphi(n) = (1 - p) * (1 - q) = 1936$ Select e = 31; GCD ( $e, \varphi(n)$ ) =gcd (31, 1936) =1. Public key is (n, e) = (2047, 31). Select d, d\*e=1(mod  $\varphi(n)$ ), d=687; 687\*31=21297 (mod 1936) (1936\*11+1)=21297 Private Key (n, d) = (2047, 687).

#### D. One bit change in RSA key generation

First we convert part of the public key i.e. 31 into binary format, the value is: 00011111, keeping the value 2047 is unchanged.

Now change any one bit value. 00011101 i.e last but one bit value is changed. New value of e=29; Now computing one bit change key in RSA. 29 are in between 1 to  $\varphi(n)$ . 29 and 2047 are co primes.

Now compute relevant private key for decryption.

 TABLE IIIII

 RESULT ANALYSIS USING NTRU IN PERCENTAGE

File size	1 KB	2KB	5KB	10KB
РТ&ОСРК	99.98	99.99	99.99	99.99 9
OPT&OCPK	99.98	99.99	99.99	99.99 9
OPT&PK	0.0171	0.008	0.001	0.001

TABLE IV RESULT ANALYSIS USING RSA IN PERCENTAGE

File size	1 KB	2KB	5KB	10KB
РТ&ОСРК	99.81	99.81	99.97	99.98
<i>ОРТ&amp;ОСРК</i>	99.81	99.81	99.97	99.98

15 www.ijdcst.com

1

# IJDCST @October Issue- V-1, I-6, SW-10 ISSN-2320-7884 (Online) ISSN-2321-0257 (Print)

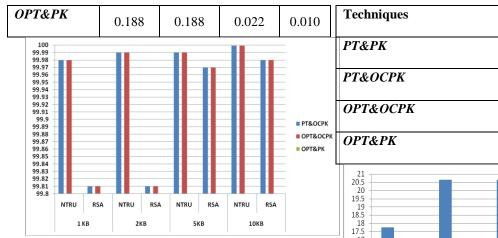


Fig. 2. Graphical representation in RSA and NTRU with one-bit change for different file sizes.

### E. Statistical Result Analysis

#### 1. Mean

Mean or Average is defined as the sum of all the given elements divided by the total number of elements.

$$\mu = rac{\displaystyle\sum_{i=1}^N oldsymbol{\mathcal{X}}_i}{N}$$

N is the no.of charecters of the given file. x<sub>i</sub> is the each character value.

#### 2. Standard deviation

The S.D shows how much variation or dispersion there is from the average.

$$\sigma = \sqrt{\frac{\sum_{i=1}^{N} (x_i - \mu)^2}{N}}$$

N is the no. of characters of the given file.  $x_i$  is the each character value and  $\mu$  is the mean value.

# TABLE V ANALYSIS OF NTRU TECHNIQUE USING STATISTICAL METHODS

Techniques	MEAN	S.D
РТ&РК	17.74	7.70
РТ&ОСРК	20.65	7.20
ОРТ&ОСРК	20.65	7.20
ОРТ&РК	17.74	7.70
21 20.5 20 19.5		 

N / TO A NT

C D

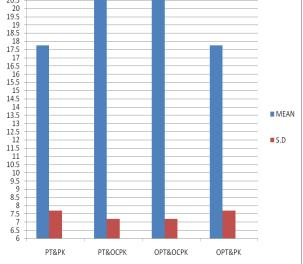
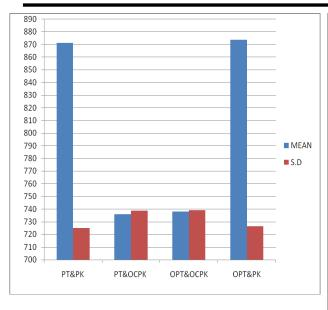


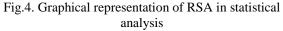
Fig.3. Graphical representation of NTRU in statistical analysis

TABLE VI ANALYSIS OF RSA TECHNIQUE USING STATISTICAL METHODS

Techniques	MEAN	S.D
РТ&РК	871.06	725.19
РТ&ОСРК	735.85	738.67
OPT&OCPK	738.03	739.20
OPT&PK	873.61	726.58

# IJDCST @October Issue- V-1, I-6, SW-10 ISSN-2320-7884 (Online) ISSN-2321-0257 (Print)





# 3. Correlation Coefficient

The correlation coefficient, denoted by r, is measure strength of the relationship between two variables.

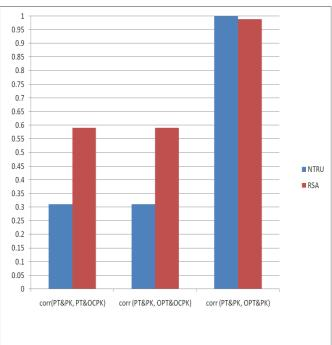
$$r = \frac{1}{(n-1)} \sum \frac{(X-\mu_X) (Y-\mu_Y)}{\sigma_X \sigma_Y}$$

n is the no. of characters of the given file,  $\mu$  is the mean value and  $\sigma$  is the standard deviation.

If the coefficient result is "+1" then two variables are absolutely identical. If result is"zero" then two variables are completely uncorrelated. If result is "-1" then two variables are anti-correlated.

TABLE VII CORRELATION COEFFICIENT COMPARISONS

Technology	NTRU	RSA
corr(PT&PK, PT&OCPK)	0.311	0.59
corr (PT&PK, OPT&OCPK)	0.311	0.59
corr (PT&PK, OPT&PK)	0.999	0.989



# Fig.5. Graphical representation of correlation coefficient

# VI. CONCLUSION

In this paper we propose and perform the analysis to the two well-known public compare key cryptosystem is NTRU&RSA by finding avalanche effect and confirmed the result by statistical analysis. We observed that when one bit change in public key is made or both one bit changes in plain text as well as in public key, is made, NTRU seems to be more secure than RSA.As the correlation coefficient in NTRU is close to "0" as compare to RSA. So we can confirm the result.

# ACKNOWLEDGMENT

This paper is a part of our M.Tech Project. I grateful to my H.O.D HimaBindu, my friend K.Venkateswara Rao for giving valuable suggestions, comments and contribution .

# REFERENCES

[1] Akash Kumar Mandall, Mrs. Archana Tiwari "Analysis of Avalanche Effect in Plaintext of DES using Binary Codes" International journal of Emerging trends & Technology in computer science Volume 1, Issue 3, September - October 2012

Rakesh Nayak, Jayaram Pradhan. [2] C.V"Dependent Private Key Sastry Generation in NTRU Cryptosystems" IJCA Special issue on "Network security and cryptography" NSC 2011.

A.Nadeem, "A [3] performance comparison of data encryption algorithms", IEEE information and communication technologies, pp.84-89, 2006.Bn

"Cryptanalysis NeetuSettia. of [4] modern Cryptography Algorithms". International Journal of Computer Science and Technology. December 2010.

www.ntru.com [5]

[6] Cryptography and Network Security: principles and practices', William Stallings, Pearson education first Indian reprint 2003

## **About Authors**



D.GangaRaju received his B.Tech degree in computer science and engineering from Jawaharlal Nehru Technological University, Kakinada, Andhra Pradesh, in 2010 and pursuing his post-graduation from Jawaharlal Nehru Technological University, Kakinada in computer science and Engineering. Information Security and

His areas of interest database administration.



Kalla Kiran received his postgraduation degree M.Tech in computer science and Engineering Acharya From Nagarjuna university .He has years 14 of experience, he is currently working an

Assistant Professor in Department of Information Technology in Rama Chandra College of Engineering, Eluru. His areas of interest Information Security and Cryptography, Data Mining.